### For Research Use Only

# PRMT8 Polyclonal antibody

Catalog Number: 12557-1-AP

2 Publications



**Basic Information** 

Catalog Number: GenBank Accession Number: 12557-1-AP BC022458
Size: GeneID (NCBI): 56341
Source: UNIPROT ID: Rabbit Q9NR22

Full Name: protein arginine methyltransferase 8

Immunogen Catalog Number: Calculated MW: AG3166 394 aa, 45 kDa Observed MW:

Observed M 43-50 kDa

**Applications** 

Tested Applications: IHC, WB,ELISA Cited Applications:

Species Specificity: human, mouse, rat

WB

Isotype:

Cited Species: human, mouse

Note-IHC: suggested antigen retrieval with TE buffer pH 9.0; (\*) Alternatively, antigen retrieval may be performed with citrate buffer pH 6.0 Positive Controls:

WB: Y79 cells,

IHC: rat brain tissue, human breast cancer tissue, mouse brain tissue

**Purification Method:** 

WB 1:500-1:1000 IHC 1:50-1:500

Antigen affinity purification

Recommended Dilutions:

# **Background Information**

PRMT8 is a member of arginine methyl transferase (PRMT) family which acts as nuclear receptor coactivators. PRMT8 catalyzes the asymmetric arginine methylation and is involved in cellular differentiation. PRMT8 has several isoforms; the full-length isoform has a brain specific expression pattern and is localized to the plasma membrane; the truncated isoforms display nuclear localization and are expressed more widely. This antibody recognizes all of isoforms of PRMT8.

#### **Notable Publications**

Author	Pubmed ID	Journal	Application
Yizhen Tian	34919946	Toxicol Appl Pharmacol	WB
Qingqing Zhang	35470570	Basic Clin Pharmacol Toxicol	WB

Storage

Storage:

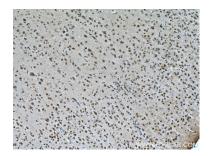
Store at -20°C. Stable for one year after shipment.

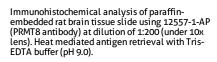
Storage Buffer


PBS with 0.02% sodium azide and 50% glycerol pH 7.3.

Aliquoting is unnecessary for -20°C storage

## Selected Validation Data







Y79 cells were subjected to SDS PAGE followed by western blot with 12557-1-AP (PRMT8 Antibody) at dilution of 1:600 incubated at room temperature for 1.5 hours.