For Research Use Only

# SPZ1 Polyclonal antibody

Catalog Number: 18931-1-AP



## **Basic Information**

Catalog Number: 18931-1-AP Size: 500 µ g/ml Source: Rabbit Isotype: IgG Immunogen Catalog Number: AG6995 GenBank Accession Number: BC033798 GeneID (NCBI): 84654 UNIPROT ID: Q9BXG8 Full Name: spermatogenic leucine zipper 1 Calculated MW: 430 aa, 49 kDa Observed MW: 49-55 kDa

### Purification Method: Antigen affinity purification

Recommended Dilutions: WB 1:500-1:2000 IHC 1:20-1:200 IF/ICC 1:50-1:500

## **Applications**

Tested Applications: IF/ICC, IHC, WB, ELISA Species Specificity:

human

Note-IHC: suggested antigen retrieval with TE buffer pH 9.0; (\*) Alternatively, antigen retrieval may be performed with citrate buffer pH 6.0

#### Positive Controls:

WB: PC-3 cells, DU 145 cells, human testis tissue

IHC : human testis tissue, human brain tissue, human kidney tissue, human lung tissue, human ovary tissue, human skin tissue, human spleen tissue

IF/ICC : PC-3 cells,

## **Background Information**


## Storage

Storage: Store at -20°C. Stable for one year after shipment. Storage Buffer: PBS with 0.02% sodium azide and 50% glycerol pH 7.3. Aliquoting is unnecessary for -20°C storage

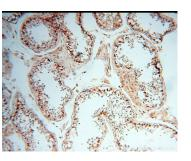
For technical support and original validation data for this product please contact:T: 4006900926E: Proteintech-CN@ptglab.comW: ptgcn.com

This product is exclusively available under Proteintech Group brand and is not available to purchase from any other manufacturer.

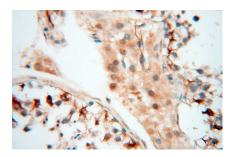
## Selected Validation Data



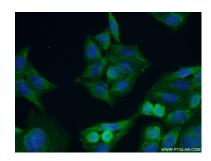
PC-3 cells were subjected to SDS PAGE followed by western blot with 18931-1-AP (SPZ1 antibody) at dilution of 1:1000 incubated at room temperature for 1.5 hours.



Immunohistochemical analysis of paraffinembedded human testis using 18931-1-AP (SPZ1 antibody) at dilution of 1:100 (under 10x lens).



Immunohistochemical analysis of paraffinembedded human testis using 18931-1-AP (SPZ1 antibody) at dilution of 1:100 (under 40x lens).



Immunofluorescent analysis of (10% Formaldehyde) fixed PC-3 cells using 18931-1-AP (SPZ1 antibody) at dilution of 1:50 and Alexa Fluor 488-conjugated AffiniPure Goat Anti-Rabbit IgG(H+L).