For Research Use Only

Basic Information

COX6B2 Monoclonal antibody, PBS Only proteintech® (Capture)

Catalog Number:

60531-1-PBS

Size:

Catalog Number: 60531-1-PBS

GenBank Accession Number: **Purification Method:**

BC064548 Protein G Magarose purification

www.ptglab.com

GeneID (NCBI): CloneNo.: 1 mg/ml 125965 1A3B5

Source: UNIPROT ID: Mouse Q6YFQ2 Full Name: Isotype:

lgG1 cytochrome c oxidase subunit VIb

polypeptide 2 (testis) Immunogen Catalog Number: Calculated MW: 88 aa, 11 kDa

Applications Tested Applications:

Cytometric bead array, Indirect ELISA

Species Specificity:


Background Information


Storage Storage: Store at -80°C.


The product is shipped with ice packs. Upon receipt, store it immediately at -80°C

Storage Buffer: PBS Only

Selected Validation Data







Cytometric bead array standard curve of MP50751-1, COX6B2 Monoclonal Matched Antibody Pair, PBS Only. Capture antibody: 60531-1-PBS. Detection antibody: 60531-2-PBS. Standard:Ag33133. Range: 0.391-100 ng/mL

Cytometric bead array standard curve of MP50751-2, COX6B2 Monoclonal Matched Antibody Pair, PBS Only. Capture antibody: 60531-1-PBS. Detection antibody: 60531-3-PBS. Standard:Ag33133. Range: 0.781-25 ng/mL.

Cytometric bead array standard curve of MP50751-3, COX6B2 Monoclonal Matched Antibody Pair, PBS Only. Capture antibody: 60531-1-PBS. Detection antibody: 60531-4-PBS. Standard:Ag33133. Range: 0.781-100 ng/mL