For Research Use Only

PHOX2B Monoclonal antibody, PBS Only (Detector)



Catalog Number:66254-3-PBS

Basic Information

66254-3-PBS Size: 1 mg/ml Source: Mouse Isotype: IgG1 Immunogen Catalog Number: AG13196

Catalog Number:

GenBank Accession Number: BC017199 GeneID (NCBI): 8929 UNIPROT ID: Q99453 Full Name: paired-like homeobox 2b Calculated MW: 31 kDa Purification Method: Protein G Magarose purification CloneNo.: 1E12C11

Applications

Tested Applications: Cytometric bead array, Indirect ELISA Species Specificity: human


Background Information

Storage

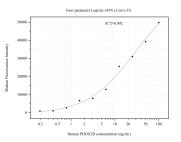
Storage: Store at -80°C. The product is shipped with ice packs. Upon receipt, store it immediately at -80°C Storage Buffer: PBS Only

This product is exclusively available under Proteintech Group brand and is not available to purchase from any other manufacturer.


Selected Validation Data



Cytometric bead array standard curve of MP51004-1, PHOX2B Monoclonal Matched Antibody Pair, PBS Only. Capture antibody: 66254-2-PBS. Detection antibody: 66254-3-PBS. Standard:Ag13196. Range: 0.098-100 ng/mL



Cytometric bead array standard curve of MP51004-3, PHOX2B Monoclonal Matched Antibody Pair, PBS Only. Capture antibody: 66254-6-PBS. Detection antibody: 66254-3-PBS. Standard:Ag13196. Range: 0.195-100 ng/mL



Cytometric bead array standard curve of MP51004-4, PHOX2B Monoclonal Matched Antibody Pair, PBS Only. Capture antibody: 66254-5-PBS. Detection antibody: 66254-3-PBS. Standard:Ag13196. Range: 0.391-100 ng/mL