For Research Use Only

Prx5 Monoclonal antibody, PBS Only (Capture/Detector)

www.ptglab.com

Purification Method:

CloneNo.:

1C1G10

Protein G Magarose purification

Catalog Number: 67599-4-PBS

Basic Information

Catalog Number: GenBank Accession Number:

67599-4-PBS BC110983 GeneID (NCBI): Size:

25824 1 mg/ml **UNIPROT ID:** Source: P30044 Mouse Full Name: Isotype: lgG1 peroxiredoxin 5 Immunogen Catalog Number: Calculated MW:

214 aa, 22 kDa AG12262

Applications

Cytometric bead array, Indirect ELISA

Species Specificity:

Tested Applications:

human

Background Information


Storage


Storage:


The product is shipped with ice packs. Upon receipt, store it immediately at -80°C

Storage Buffer:

Selected Validation Data







Cytometric bead array standard curve of MP50572-2, Prx5 Monoclonal Matched Antibody Pair, PBS Only. Capture antibody: 67599-4-PBS. Detection antibody: 67599-3-PBS. Standard:Ag12262. Range: 0.098-100 ng/mL.

Cytometric bead array standard curve of MP50572-3, Prx5 Monoclonal Matched Antibody Pair, PBS Only. Capture antibody: 67599-4-PBS. Detection antibody: 67599-5-PBS. Standard:Ag12262. Range: 0.098-100 ng/mL

Cytometric bead array standard curve of MP50572-4, Prx5 Monoclonal Matched Antibody Pair, PBS Only. Capture antibody: 67599-2-PBS. Detection antibody: 67599-4-PBS. Standard:Ag12262. Range: 0.098-100 ng/mL.