## For Research Use Only

## RTN3 Monoclonal antibody

Catalog Number: 68215-1-Ig



**Basic Information** 

Catalog Number: GenBank Accession Number: 68215-1-lg BC011394

BC011394 GeneID (NCBI): 10313

Source: UNIPROT ID:
Mouse 095197
Isotype: Full Name: reticulon 3

Immunogen Catalog Number: Calculated MW: AG13766 113 kDa

Observed MW: 25-28 kDa Purification Method:

Protein G purification

CloneNo.: 1E3H11

Recommended Dilutions:

WB 1:5000-1:50000

IP 0.5-4.0 ug for 1.0-3.0 mg of total

protein lysate

**Applications** 

Tested Applications: IP, WB, ELISA

Species Specificity:

Human

Size: 1000 μg/ml

Positive Controls:

WB: A549 cells, LNCaP cells, HeLa cells, HEK-293 cells,

Jurkat cells, K-562 cells

IP: A549 cells,

**Background Information** 

Reticulon (RTN) proteins are a group of membrane-bound proteins that largely reside in endoplasmic reticulum (ER). Reticulon proteins share a common sequence feature, the reticulon homology domain (RHD). Four mammalian reticulons (RTN1-4) exist. Reticulon3 (RTN3) is highly expressed in neurons. RTN3 has been shown to modulate secretory pathway protein trafficking. It is a negative modulator of BACE1 (β-secretase) proteolytic activity. RTN3 may induce caspase-8 cascade and apoptosis and may favor BCL2 translocation to the mitochondria upon endoplasmic reticulum stress.

Storage

Storage:

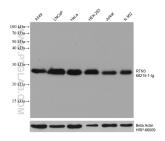
Store at -20°C. Stable for one year after shipment.

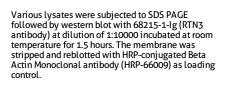
Storage Buffer:


PBS with 0.02% sodium azide and 50% glycerol pH 7.3.

Aliquoting is unnecessary for -20°C storage

## Selected Validation Data







IP result of anti-RTN3 (IP:68215-1-Ig, 4ug; Detection:68215-1-Ig 1:2000) with A549 cells lysate 840 ug.