For Research Use Only

TCTN2 Recombinant antibody, PBS Only



Catalog Number:82120-1-PBS

Basic Information

Catalog Number: 82120-1-PBS

Size: 1mg/ml Source: Rabbit Isotype: IgG

Calculated MW: Immunogen Catalog Number: 697 aa, 77 kDa

AG10725

Tested Applications:

IHC, Indirect ELISA Species Specificity:

Applications

Human

Background Information

Storage

Storage: Store at -80°C. Storage Buffer: PBS Only

Purification Method: Protein A purification

CloneNo.: 6N22

GenBank Accession Number:

tectonic family member 2

BC009112

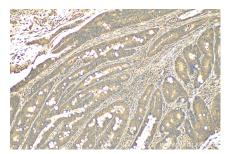
79867

Q96GX1 Full Name:

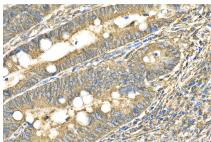
GeneID (NCBI):

UNIPROT ID:

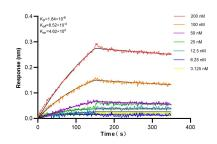
Selected Validation Data



Immunohistochemical analysis of paraffinembedded human colon cancer tissue slide using 82120-1-RR (TCTN2 antibody) at dilution of 1:1050 (under 10x lens). Heat mediated antigen retrieval with Tris-EDTA buffer (pH 9.0). This data was developed using the same antibody clone with 82120-1-PBS in a different storage buffer formulation.



Immunohistochemical analysis of paraffinembedded human colon cancer tissue slide using 82120-1-RR (TCTN2 antibody) at dilution of 1:1050 (under 40x lens). Heat mediated antigen retrieval with Tris-EDTA buffer (pH 9.0). This data was developed using the same antibody clone with 82120-1-PBS in a different storage buffer formulation.



Biolayer interferometry (BLL) kinetic assays of 82120-1-RR against Human TCTN2 were performed. The affinity constant is 1.84 uM.