For Research Use Only

HMGB1 Recombinant antibody, PBS Only (Capture)



Catalog Number:82973-1-PBS

Basic Information

Catalog Number: 82973-1-PBS

Size:

1mg/ml

Source:

Rabbit

Isotype:

BC003378
GeneID (NCBI):
3146
UNIPROT ID:
P09429
Full Name:

gG high-mobility group box 1 mmunogen Catalog Number: Calculated MW:

Immunogen Catalog Number:CalculatedAG126425 kDa

Observed MW: 25-30 kDa

GenBank Accession Number:

Applications

Tested Applications:

WB, IF, IHC, Sandwich ELISA, Indirect ELISA

Species Specificity: Human, mouse, rat

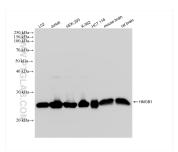
Background Information

Storage

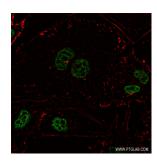
Storage: Store at -80°C. Storage Buffer: PBS Only Purification Method: Protein A purification

CloneNo.: 230182G6

Selected Validation Data



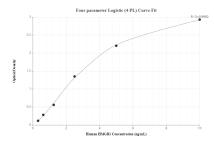
Various lysates were subjected to SDS PAGE followed by western blot with 82973-1-RR (HMGB1 antibody) at dilution of 1:10000 incubated at room temperature for 1.5 hours. This data was developed using the same antibody clone with 82973-1-PBS in a different storage buffer formulation.



Immunofluorescent analysis of (4% PFA) fixed HeLa cells using HMGB1 antibody (82973-1-RR, Clone: 230182G6) at dilution of 1:250 and CoraLite® 488-Conjugated AffiniPure Goat Anti-Rabbit IgG(H+L) (SA00013-2). CoraLite® 594-Phalloidin (red). This data was developed using the same antibody clone with 82973-1-PBS in a different storage buffer formulation.



Immunohistochemical analysis of paraffinembedded mouse brain tissue slide using 82973-1-RR (HMGB1 antibody) at dilution of 1:1000 (under 40x lens). Heat mediated antigen retrieval with Tris-EDTA buffer (pH 9.0). This data was developed using the same antibody clone with 82973-1-PBS in a different storage buffer formulation.



Sandwich ELISA standard curve of MP00311-1, HMGB1 Recombinant Matched Antibody Pair, PBS Only. Capture antibody: 82973-1-PBS. Detection antibody: 82973-3-PBS. Standard: Ag1264. Range: 0.156-10 ng/mL