For Research Use Only

TFAP4 Recombinant antibody, PBS Only



Catalog Number:83196-4-PBS

Basic Information

Catalog Number: 83196-4-PBS Size: 1 mg/ml Source: Rabbit Isotype: IgG Immunogen Catalog Number: AG2633 GenBank Accession Number: BC010576 GeneID (NCBI): 7023 UNIPROT ID: Q01664 Full Name: transcription factor AP-4 (activating enhancer binding protein 4) Calculated MW: 338 aa, 39 kDa

Purification Method: Protein A purfication CloneNo.: 240031D5

Applications

Tested Applications: WB, IF, Indirect ELISA Species Specificity: Human

Background Information

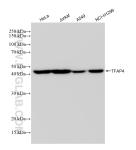
Storage

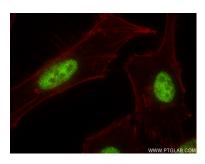
Storage: Store at -80°C. The product is shipped with ice packs. Upon receipt, store it immediately at -80°C Storage Buffer: PBS Only

For technical support and original validation data for this product please contact:T: 4006900926E: Proteintech-CN@ptglab.comW: ptgcn.com

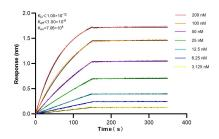
This product is exclusively available under Proteintech Group brand and is not available to purchase from any other manufacturer.

Selected Validation Data





Various lysates were subjected to SDS PAGE followed by western blot with 83196-4-RR (TFAP4 antibody) at dilution of 1:10000 incubated at room temperature for 1.5 hours. This data was developed using the same antibody clone with 83196-4-PBS in a different storage buffer formulation. Immunofluorescent analysis of (4% PFA) fixed HeLa cells using TFAP4 antibody (83196-4-RR, Clone: 240031D5) at dilution of 1:400 and CoraLite® 488-Conjugated AffiniPure Goat Anti-Rabbit IgG(H+L) (SA00013-2), CL594-Phalloidin (red). This data was developed using the same antibody clone with 83196-4-PBS in a different storage buffer formulation.



Biolayer interferometry (BLL) kinetic assays of 83196-4-RR against Human TFAP4 were performed. The affinity constant is below 1 pM.