## For Research Use Only

# RPN1 Recombinant antibody, PBS Only (Capture)



Catalog Number:83250-2-PBS

#### **Basic Information**

83250-2-PBS Size: 1mg/ml Source: Rabbit Isotype: IgG Immunogen Catalog Number: AG3576

Catalog Number:

GenBank Accession Number: BC010839 GeneID (NCBI): 6184 UNIPROT ID: P04843 Full Name: ribophorin I Calculated MW: 69 kDa

Purification Method: Protein A purification CloneNo.: 240044D4

### Applications

Tested Applications: WB, Indirect ELISA, Cytometric bead array Species Specificity: Human

#### **Background Information**

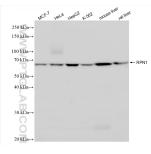
Storage

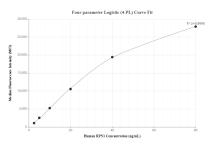
Storage: Store at -80°C. Storage Buffer: PBS Only

For technical support and original validation data for this product please contact:T: 4006900926E: Proteintech-CN@ptglab.comW: ptgcn.com

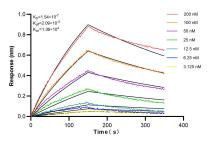
This product is exclusively available under Proteintech Group brand and is not available to purchase from any other manufacturer.

### Selected Validation Data





Cytometric bead array standard curve of MP00231-2, RPN1 Recombinant Matched Antibody Pair, PBS Only. Capture antibody: 83250-2-PBS. Detection antibody: 83250-1-PBS. Standard: Ag3576. Range: 2.5-80 ng/mL



Biolayer interferometry (BLI) kinetic assays of 83250-2-RR against Human RPN1 were performed. The affinity constant is 0.154 uM.

Various lysates were subjected to SDS PAGE followed by western blot with 83250-2-RR (RPN1 antibody) at dilution of 1:10000 incubated at room temperature for 1.5 hours. This data was developed using the same antibody clone with 83250-2-PBS in a different storage buffer formulation.