For Research Use Only

## TBX20 Recombinant antibody

Catalog Number:83414-3-RR



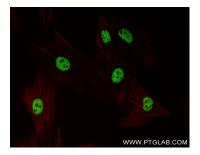
Basic Information	Catalog Number: 83414-3-RR	GenBank Accession Number: BC 120946	Purification Method: Protein A purification
	Size: 1000 ug/ml	Genel D (NCBI): 57057	CloneNo.: 240385H6
	Source: Rabbit	UNIPROT ID: Q9UMR3	Recommended Dilutions: IHC 1:2000-1:8000 IF/ICC 1:125-1:500
	lsotype: IgG Immunogen Catalog Number: AG18501	Full Name: T-box 20 Calculated MW: 297 aa, 33 kDa	
Species Specificity:		H9C2 cells,	
Note-IHC: suggested antigen retrieval with TE buffer pH 9.0; (*) Alternatively, antigen retrieval may be performed with citrate buffer pH 6.0			
Background Information	Tbx20 is a transcription factor that is essential for proper heart development in a growing fetus. Any mutations in this gene can result in various forms of congenital heart disease.		
Storage	Storage: Store at -20°C. Stable for one year Storage Buffer: PBS with 0.02% sodium azide and Aliquoting is unnecessary for -20°	1 50% glycerol pH 7.3.	

 For technical support and original validation data for this product please contact:

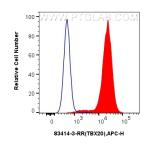
 T: 4006900926
 E: Proteintech-CN@ptglab.com
 W: ptgcn.com

This product is exclusively available under Proteintech Group brand and is not available to purchase from any other manufacturer.

## Selected Validation Data



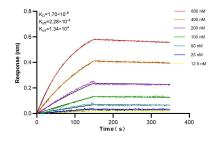
Immunofluorescent analysis of (4% PFA) fixed H9C2 cells using TBX20 antibody (83414-3-RR, Clone: 240385H6) at dilution of 1:250 and MultirAb CoraLite ® Plus 488-Goat Anti-Rabbit Recombinant Secondary Antibody (H+L) (RGAR002), CL594-Phalloidin (red).



1x10^6 K562 were intracellularly stained with 0.25 ug Tbx20 Recombinant Antibody (83A14-3-RR, Clone:240385H6) and APC-Conjugated AffiniPure Goat Anti-Rabbit lgG(H+L)(red), or 0.25 ug lsotype Control (blue). Cells were fixed and permeabilized with Transcription Factor Staining Buffer Kit (PF00011).



Immunohistochemical analysis of paraffinembedded mouse heart tissue slide using 83414-3-RR (TBX20 antibody) at dilution of 1:4000 (under 40x lens). Heat mediated antigen retrieval with Tris-EDTA buffer (pH 9.0).



Biolayer interferometry (BLI) kinetic assays of 83414-3-RR against Human TBX20 were performed. The affinity constant is 17 nM.