For Research Use Only

C11orf67 Recombinant antibody, PBS Only (Detector)

Antibodies | ELISA kits | Proteins www.ptglab.com

Catalog Number:83603-4-PBS

Basic Information

Catalog Number: 83603-4-PBS Size: 1 mg/ml Source: Rabbit Isotype: IgG Immunogen Catalog Number: AG14258 GenBank Accession Number: BC002752 GeneID (NCBI): 28971 UNIPROT ID: Q9H7C9 Full Name: chromosome 11 open reading frame 67 Calculated MW: 122 aa, 13 kDa Purification Method: Protein A purification CloneNo.: 240530H5

Applications

Tested Applications: Cytometric bead array, Indirect ELISA, WB Species Specificity: rat, mouse, human

Background Information


Storage

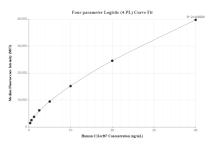
Storage: Store at -80°C. The product is shipped with ice packs. Upon receipt, store it immediately at -80°C Storage Buffer: PBS Only

For technical support and original validation data for this product please contact:T: 4006900926E: Proteintech-CN@ptglab.comW: ptgcn.com

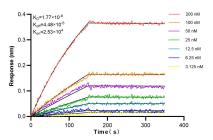
This product is exclusively available under Proteintech Group brand and is not available to purchase from any other manufacturer.

Selected Validation Data





Cytometric bead array standard curve of MP00605-1, C11orf67 Recombinant Matched Antibody Pair, PBS Only. Capture antibody: 83603-3-PBS. Detection antibody: 83603-4-PBS. Standard: Ag14258. Range: 0.313-40 ng/mL



Biolayer interferometry (BLI) kinetic assays of 83603-4-RR against Human C110rf67 were performed. The affinity constant is 0.304 nM.

Various lysates were subjected to SDS PAGE followed by western blot with 83603-4-RR (C110rf67 antibody) at dilution of 1:10000 incubated at room temperature for 1.5 hours. This data was developed using the same antibody clone with 83603-4-PBS in a different storage buffer formulation.