For Research Use Only

MICA Recombinant antibody, PBS Only (Capture)

Catalog Number:83725-3-PBS



Basic Information

Catalog Number:

GenBank Accession Number:

Purification Method:

83725-3-PBS Size:

GeneID (NCBI):

Protein A purification CloneNo.:

240735D8

1 mg/ml Source: 100507436

AAH16929.1

Full Name:

Full Name: MHC class I polypeptide-related

Rabbit Isotype:

sequence A
Calculated MW:

43 kDa

Applications

Tested Applications:

Cytometric bead array, Sandwich ELISA, Indirect ELISA,

Sample test

Species Specificity:

human

Background Information

Storage


Storage:

Store at -80°C.

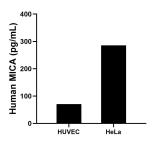
The product is shipped with ice packs. Upon receipt, store it immediately at -80°C

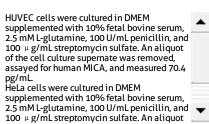
Storage Buffer: PBS Only

Selected Validation Data

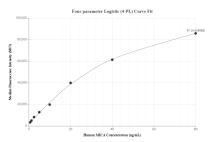


Sandwich ELISA standard curve of MP00686-1, Human MICA Recombinant Matched Antibody Pair -PBS only. 83725-3-PBS was coated to a plate as the capture antibody and incubated with serial dilutions of standard Eg1176. 83725-1-PBS was HRP conjugated as the detection antibody. Range: 12.5-






100 µg/mL streptomycin sulfate. An aliquot



Cytometric bead array standard curve of MP00686-1, MICA Recombinant Matched Antibody Pair, PBS Only. Capture antibody: 83725-3-PBS. Detection antibody: 83725-1-PBS. Standard: Eg1176. Range: 0.625-80 ng/mL



Cytometric bead array standard curve of MP00686-2, MICA Recombinant Matched Antibody Pair, PBS Only. Capture antibody: 83725-3-PBS. Detection antibody: 83725-4-PBS. Standard: Eg1176. Range: 0.625-80 ng/mL