For Research Use Only

IL-6 Recombinant antibody

Catalog Number:83747-7-RR



Basic Information

Catalog Number: 83747-7-RR

GenBank Accession Number: BC015511

Purification Method: Protein A purfication

Size:

Source:

GeneID (NCBI):

CloneNo.:

1000 ug/ml

3569 ENSEMBL Gene ID: ENSG00000136244 240670B3

Rabbit Isotype: **UNIPROT ID:**

Recommended Dilutions: WB 1:2000-1:10000

P05231 Full Name:

interleukin 6 (interferon, beta 2)

Calculated MW: 212 aa, 24 kDa Observed MW: 20 kDa

Applications

Tested Applications:

WB, ELISA

Positive Controls:

Species Specificity:

human

WB: LPS and Brefeldin A treated HUVEC cells,

Background Information

Interleukin-6 (IL-6) is an interleukin that acts as both a pro-inflammatory and anti-inflammatory cytokine. IL-6protein is secreted by a variety of cell types including T cells and macrophages as phosphorylated and variably glycosylated molecule. IL-6 plays an essential role in the final differentiation of B-cells into Ig-secreting cells involved in lymphocyte and monocyte differentiation. It induces myeloma and plasmacytoma growth and induces nerve cells differentiation acts on B-cells, T-cells, hepatocytes, hematopoietic progenitor cells and cells of the CNS. IL-6 is also considered a myokine, a cytokine produced from muscle, and is elevated in response to muscle contraction. IL-6 has been shown to interact with interleukin-6 receptor and glycoprotein 130. Additionally, IL-6 is involved in hematopoiesis, bone metabolism, and cancer progression, and has been defined an essential role in directing transition from innate to acquired immunity.

Storage

Storage:


Store at -20°C. Stable for one year after shipment.

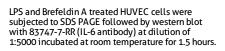
Storage Buffer:

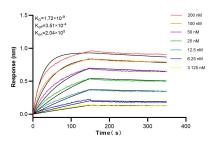
PBS with 0.02% sodium azide and 50% glycerol pH 7.3.

Aliquoting is unnecessary for -20°C storage

Selected Validation Data







Biolayer interferometry (BLL) kinetic assays of 83747-7-RR against Human IL-6 were performed. The affinity constant is 1.72 nM.