For Research Use Only

Coagulation Factor III/Tissue Factor Recombinant antibody, PBS Only (Detector)



Catalog Number:83776-2-PBS

Basic Information

Catalog Number: GenBank Accession Number:

NM_001993.5

Purification Method: Protein A purification

83776-2-PBS Size:

GeneID (NCBI):

1 mg/ml

CloneNo.: 240784E5

Source: Rabbit

UNIPROT ID: P13726-1

Isotype:

Full Name: coagulation factor III (thromboplastin,

tissue factor) Calculated MW:

33kDa

Applications

Tested Applications:

Cytometric bead array, Sandwich ELISA, Indirect ELISA,

Sample test

Species Specificity:

human

Background Information

Storage


Storage:

Store at -80°C.

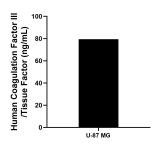
The product is shipped with ice packs. Upon receipt, store it immediately at -80°C

Storage Buffer: PBS Only

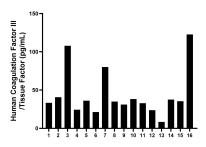
Selected Validation Data



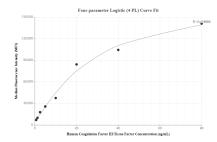
Sandwich ELISA standard curve of MP00732-1, Human Coagulation Factor III/Tissue Factor Recombinant Matched Antibody Pair - PBS only. 83776-1-PBS was coated to a plate as the capture antibody and incubated with serial dilutions of standard Eg1052. 83776-2-PBS was HRP conjugated as the detection antibody. Range: 7.8-500 pg/mL



The mean Coagulation Factor III/Tissue Factor concentration was determined to be 79.46 ng/mL in U-87 MG cell extract based on a 3.0 mg/mL extract load



Serum of sixteen individual healthy human donors was measured. The Coagulation Factor III/Tissue Factor concentration of detected samples was determined to be 44.3 pg/mL with a range of 8.4 - 122.7 pg/mL



Cytometric bead array standard curve of MP00732-1, Coagulation Factor III/Tissue Factor Recombinant Matched Antibody Pair, PBS Only. Capture antibody: 83776-1-PBS. Detection antibody: 83776-2-PBS. Standard: Eg1052. Range: 0.625-80 ng/mL