For Research Use Only

PRKCA Recombinant antibody, PBS Only (Capture/Detector)



Catalog Number:83840-3-PBS

Basic Information

Catalog Number:

GenBank Accession Number: BC109274

Purification Method: Protein A purification

83840-3-PBS

GeneID (NCBI):

CloneNo.:

Size: 1 mg/ml

5578

240926G3

Source: Rabbit

UNIPROT ID: P17252 Full Name:

Isotype: IgG

protein kinase C, alpha

Immunogen Catalog Number:

AG1025

Applications

Tested Applications:

Cytometric bead array, Indirect ELISA

Species Specificity:

human

Background Information

Storage

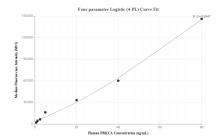
Storage:


Store at -80°C.

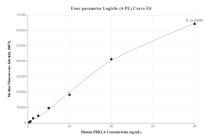
The product is shipped with ice packs. Upon receipt, store it immediately at -80°C $\,$

Storage Buffer PBS Only

Selected Validation Data







Cytometric bead array standard curve of MP00814-1, PRICA Recombinant Matched Antibody Pair, PBS Only. Capture antibody: 83840-1-PBS. Detection antibody: 83840-3-PBS. Standard: Ag1025. Range: 0.625-80 ng/mL.

Cytometric bead array standard curve of MP00814-2, PRICA Recombinant Matched Antibody Pair, PBS Only. Capture antibody: 83840-2-PBS. Detection antibody: 83840-3-PBS. Standard: Ag1025. Range: 0.625-80 ng/mL.

Cytometric bead array standard curve of MP00814-3, PRICA Recombinant Matched Antibody Pair, PBS Only. Capture antibody: 83840-3-PBS. Detection antibody: 83840-4-PBS. Standard: Ag1025. Range: 0.625-80 ng/mL.