For Research Use Only

RPS17 Recombinant antibody, PBS Only (Capture)

Catalog Number:83848-1-PBS

Basic Information

83848-1-PBS Size: 1 mg/ml Source: Rabbit Isotype: IgG Immunogen Catalog Number: AG9334

Catalog Number:

GenBank Accession Number: BC009407 GeneID (NCBI): 6218 UNIPROT ID: P08708 Full Name: ribosomal protein S17 Calculated MW: 135 aa, 16 kDa Purification Method: Protein A purification CloneNo.: 240851B3

proteintech®

Antibodies | ELISA kits | Proteins

www.ptglab.com

Applications

Tested Applications: Cytometric bead array, Sandwich ELISA, Indirect ELISA, Sample test Species Specificity: human

Background Information


Storage

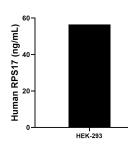
Storage: Store at -80°C. The product is shipped with ice packs. Upon receipt, store it immediately at -80°C Storage Buffer: PBS Only

For technical support and original validation data for this product please contact:T: 4006900926E: Proteintech-CN@ptglab.comW: ptgcn.com

This product is exclusively available under Proteintech Group brand and is not available to purchase from any other manufacturer.


Selected Validation Data





Sandwich ELISA standard curve of MP00785-1, Human RPS17 Recombinant Matched Antibody Pair - PBS only. 83848-1-PBS was coated to a plate as the capture antibody and incubated with serial dilutions of standard Ag9334. 83848-2-PBS was HRP conjugated as the detection antibody. Range: 0.156-10 ng/mL

The mean RPS17 concentration was determined to be 56.46 ng/mL in HEK-293 cell extract based on a1.20 mg/mL extract load.



Cytometric bead array standard curve of MP00785-1, RPS17 Recombinant Matched Antibody Pair, PBS Only. Capture antibody: 83848-1-PBS. Detection antibody: 83848-2-PBS. Standard: Ag9334. Range: 0.625-40 ng/mL