For Research Use Only

FAM127B Recombinant antibody

Size:

1000 µg/ml

Catalog Number:83862-1-RR



Basic Information

Catalog Number: GenBank Accession Number: 83862-1-RR BC000393

 BC000393
 Protein A purfication

 Genel D (NCBI):
 CloneNo.:

 26071
 240716D8

 Source:
 UNIPROT ID:
 Recommended Dilutions:

 Rabbit
 Q9BWD3
 WB 1:1000-1:4000

 Isotype:
 Full Name:
 IP 0.5-4.0 ug for 1.0-3.0 mg of total

IgG family with sequence similarity 127, Protein lysate member B

Immunogen Catalog Number: member B
AG13930 Calculated MW:
113 aa, 13 kDa

Observed MW: 13 kDa

Applications

Tested Applications: WB, IP, ELISA

Species Specificity:

human

Positive Controls:

WB: HeLa cells, HEK-293 cells, A549 cells, MCF-7 cells,

Purification Method:

A2780 cells, U-251 cells

IP: HeLa cells,

Background Information

The FAM127 family currently has three members, namely FAM127A (also called RTL8C and CXX1), FAM127B (also called CXX1B and RTL8A), and FAM127C (also called RTL8B and CXX1C). They are located on chromosomes and their functions are unknown. All three are composed of 113 amino acids and have extremely high sequence similarity. The immunogen of this antibody has a sequence similarity of more than 95% with members of the FAM127 family. Theoretically, the antibody can recognize all members of the FAM127 family.

Storage

Storage:


Store at -20°C. Stable for one year after shipment.

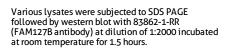
Storage Buffer

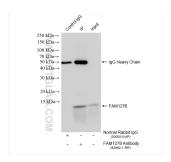
PBS with 0.02% sodium azide and 50% glycerol pH 7.3.

Aliquoting is unnecessary for -20°C storage

Selected Validation Data







IP result of anti-FAM127B (IP:83862-1-RR, 4ug; Detection:83862-1-RR 1:800) with HeLa cells lysate 1280 ug.