## For Research Use Only

## SGK1 Recombinant antibody, PBS Only (Capture)

Catalog Number:83964-1-PBS



**Purification Method:** 

Protein A purification

CloneNo.:

241027B7

**Basic Information** 

Catalog Number: GenBank Accession Number: 83964-1-PBS BC001263

 Size:
 GeneID (NCBI):

 1 mg/ml
 6446

Source: UNIPROT ID:
Rabbit 000141
Isotype: Full Name:

IgG serum/glucocorticoid regulated

Immunogen Catalog Number: kinase 1

AG29420 Calculated MW:

431 aa, 49 kDa

**Applications** 

Tested Applications:

Cytometric bead array, Sandwich ELISA, Indirect ELISA,

Sample test
Species Specificity:

human

## **Background Information**

Storage


Storage:

Store at -80°C.

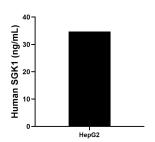
The product is shipped with ice packs. Upon receipt, store it immediately at -80°C

Storage Buffer: PBS Only

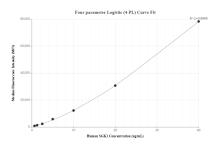
## **Selected Validation Data**



Sandwich ELISA standard curve of MP00880-1, Human SGK1 Recombinant Matched Antibody Pair-PBS only. 83964-1-PBS was coated to a plate as the capture antibody and incubated with serial dilutions of standard Ag29420. 83964-2-PBS was HRP conjugated as the detection antibody. Range: 0.391-25 ng/mL



The mean SGK1 concentration was determined to be 34.70 ng/mL in HepG2 cell extract based on a 2.00 mg/mL extract load.



Cytometric bead array standard curve of MP00880-1, SGK1 Recombinant Matched Antibody Pair, PBS Only. Capture antibody: 83964-1-PBS. Detection antibody: 83964-2-PBS. Standard: Ag29420. Range: 0.625-40 ng/mL