For Research Use Only

CALCOCO1 Recombinant antibody, PBS Only

Catalog Number:84009-4-PBS



Purification Method:

Protein A purfication

CloneNo.:

241127G7

Basic Information

Catalog Number: 84009-4-PBS

BC003177 GeneID (NCBI): Size: 57658 1 mg/ml **UNIPROT ID:** Source: Q9P1Z2 Rabbit Isotype:

calcium binding and coiled-coil domain 1

Immunogen Catalog Number: AG13876 Calculated MW: 691 aa, 77 kDa

Observed MW: 100 kDa

GenBank Accession Number:

Applications

Tested Applications: WB, IHC, Indirect ELISA Species Specificity: human, mouse, rat

Background Information

Storage

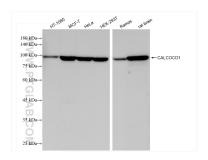
T: 4006900926

The product is shipped with ice packs. Upon receipt, store it immediately at -80°C

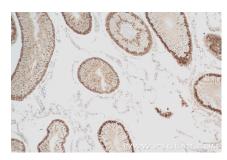
Storage Buffer: PBS Only

other manufacturer.

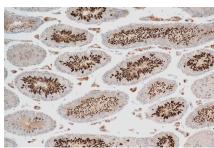
Selected Validation Data



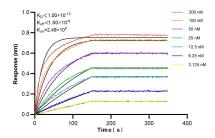
Various lysates were subjected to SDS PAGE followed by western blot with 84009-4-RR (CALCOCO1 antibody) at dilution of 1:10000 incubated at room temperature for 1.5 hours. This data was developed using the same antibody clone with 84009-4-PBS in a different storage buffer formulation.



Immunohistochemical analysis of paraffinembedded rat testis tissue slide using 84009-4-RR (CALCOCO1 antibody) at dilution of 1:800 (under 10x lens). Heat mediated antigen retrieval with Tris-EDTA buffer (pH 9.0). This data was developed using the same antibody clone with 84009-4-PBS in a different storage buffer formulation.



Immunohistochemical analysis of paraffinembedded mouse testis tissue slide using 84009-4-RR (CALCOCO1 antibody) at dilution of 1:800 (under 10x lens). Heat mediated antigen retrieval with Tris-EDTA buffer (pH 9.0). This data was developed using the same antibody clone with 84009-4-PBS in a different storage buffer formulation.



Biolayer interferometry (BLI) kinetic assays of 84009-4-RR against Human CALCOCO1 were performed. The affinity constant is below 1 pM.