For Research Use Only

GPAM Recombinant antibody, PBS Only (Detector)

Catalog Number:84054-4-PBS



Basic Information

Catalog Number: GenBank Accession Number: 84054-4-PBS

BC030783

Purification Method: Protein A purification

Size:

GeneID (NCBI):

CloneNo.:

1 mg/ml

57678 **UNIPROT ID:** 241144H3

Source: Rabbit

Q9HCL2 Full Name:

Isotype:

glycerol-3-phosphate acyltransferase,

Immunogen Catalog Number:

mitochondrial Calculated MW:

AG3120

828 aa, 94 kDa

Applications

Tested Applications:

Cytometric bead array, Sandwich ELISA, Indirect ELISA,

Sample test

Species Specificity:

human

Background Information

Storage


Storage:

Store at -80°C.

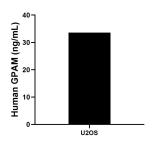
The product is shipped with ice packs. Upon receipt, store it immediately at -80°C

Storage Buffer: PBS Only

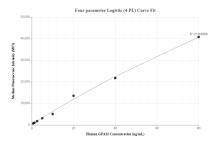
Selected Validation Data



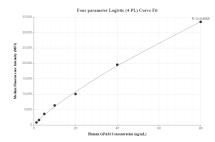
Sandwich ELISA standard curve of MP00994-3, Human GPAM Recombinant Matched Antibody Pair - PBS only. 84054-2-PBS was coated to a plate as the capture antibody and incubated with serial dilutions of standard Ag3120. 84054-4-PBS was HRP conjugated as the detection antibody. Range: 3.91-125 ng/mL



The mean GPAM concentration was determined to be 33.60 ng/mL in U2OS cell extract based on a 1.50 mg/mL extract load.



Cytometric bead array standard curve of MP00994-1, CPAM Recombinant Matched Antibody Pair, PBS Only. Capture antibody: 84054-3-PBS. Detection antibody: 84054-4-PBS. Standard: Ag3120. Range: 0.625-80 ng/mL



Cytometric bead array standard curve of MP00994-3, GPAM Recombinant Matched Antibody Pair, PBS Only. Capture antibody: 84054-2-PBS. Detection antibody: 84054-4-PBS. Standard: Ag3120. Range: 1.25-80 ng/mL