For Research Use Only

RAB9A Recombinant antibody, PBS Only (Capture)



Catalog Number:84129-4-PBS

Basic Information

Catalog Number: GenBank Accession Number:

BC017265

Purification Method: Protein A purification

84129-4-PBS Size:

GeneID (NCBI):

CloneNo.:

1 mg/ml

9367

241372E10

Source: Rabbit UNIPROT ID: P51151

Full Name:

Isotype: IgG

RAB9A, member RAS oncogene family

Immunogen Catalog Number:

Calculated MW: 201 aa, 23 kDa

Applications

Tested Applications:

Cytometric bead array, Indirect ELISA

Species Specificity:

human

Background Information

Storage

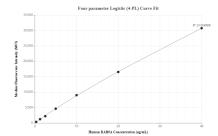
Storage:


Store at -80°C.


The product is shipped with ice packs. Upon receipt, store it immediately at -80°C $\,$

Storage Buffer: PBS Only

Selected Validation Data







Cytometric bead array standard curve of MP01043-1, RAB9A Recombinant Matched Antibody Pair, PBS Only. Capture antibody: 84129-4-PBS. Detection antibody: 84129-3-PBS. Standard: Ag1969. Range: 0.313-40 ng/mL

Cytometric bead array standard curve of MP01043-2, RAB9A Recombinant Matched Antibody Pair, PBS Only. Capture antibody: 84129-4-PBS. Detection antibody: 84129-2-PBS. Standard: Ag1969. Range: 0.313-40 ng/mL

Cytometric bead array standard curve of MP01043-3, RAB9A Recombinant Matched Antibody Pair, PBS Only. Capture antibody: 84129-4-PBS. Detection antibody: 84129-1-PBS. Standard: Ag1969. Range: 0.313-40 ng/mL