For Research Use Only

TMIGD1 Recombinant antibody, PBS Only (Capture/Detector)

Catalog Number:84130-4-PBS



Basic Information

Catalog Number: GenBank Accession Number: 84130-4-PBS

BC137201

Purification Method: Protein A purification

Size:

GeneID (NCBI):

CloneNo.:

1 mg/ml Source:

388364 UNIPROT ID: 241399G9

Rabbit Isotype: Q6UXZ0 Full Name:

transmembrane and immunoglobulin domain containing 1

Immunogen Catalog Number:

Calculated MW:

AG25691

262 aa, 29 kDa

Applications

Tested Applications:

Cytometric bead array, Indirect ELISA

Species Specificity:

Background Information

Storage

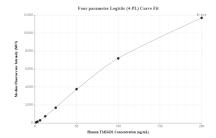
Storage:

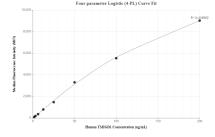
Store at -80°C.

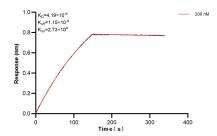
The product is shipped with ice packs. Upon receipt, store it immediately at -80°C

Storage Buffer: PBS Only

Selected Validation Data







Cytometric bead array standard curve of MP01037-1, TMIGD1 Recombinant Matched Antibody Pair, PBS Only. Capture antibody: 84130-4-PBS. Detection antibody: 84130-3-PBS. Standard: Ag25691. Range: 1.563-200 ng/mL

Cytometric bead array standard curve of MP01037-2, TMIGD1 Recombinant Matched Antibody Pair, PBS Only. Capture antibody: 84130-1-PBS. Detection antibody: 84130-4-PBS. Standard: Ag25691. Range: 1.563-200 ng/mL.

Biolayer interferometry (BLL) kinetic assay of 84130-4-PBS against Human TMIGD1 was performed. The affinity constant is 4.19 nM.