For Research Use Only

BAFF/TNFSF13B Recombinant antibody, PBS Only (Capture)

Catalog Number:84487-4-PBS



Basic Information

Catalog Number:

GenBank Accession Number:

Purification Method: Protein A purification

241846B3

84487-4-PBS

GeneID (NCBI):

BC020674

Q9Y275-1

CloneNo.:

1 mg/ml Source:

Size:

10673 UNIPROT ID:

Rabbit Isotype:

Full Name:

tumor necrosis factor (ligand) superfamily, member 13b

Calculated MW:

32 kDa

Applications

Tested Applications:

Sandwich ELISA, Indirect ELISA, Sample test

Species Specificity:

human

Background Information

Storage


Storage:

Store at -80°C.

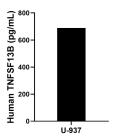
The product is shipped with ice packs. Upon receipt, store it immediately at -80°C

Storage Buffer: PBS Only

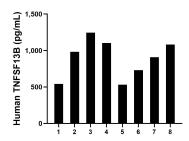
Selected Validation Data



Sandwich ELISA standard curve of MP01318-3, Human TNF5F13B Recombinant Matched Antibody Pair - PBS only. 84487-4-PBS was coated to a plate as the capture antibody and incubated with serial dilutions of standard Eg1970. 84487-2-PBS was HRP conjugated as the detection antibody. Range: 31.25-2000 pg/mL



U-937 were cultured in DMEM supplemented with 10% fetal bovine serum, 2.5 mM L-glutamine, 100 U/mL penicillin, and 100 μ g/mL streptomycin sulfate. An aliquot of the cell culture supernate was removed, assayed for human TNFSF 13B, and measured 689.3 pg/mL



Serum of eight individual healthy human donors was measured. The TNFSF13B concentration of detected samples was determined to be 890.6 pg/mL with a range of 531.1-1,244.5 pg/mL