For Research Use Only

CD6 Recombinant antibody, PBS Only (Capture)




Catalog Number:84508-1-PBS

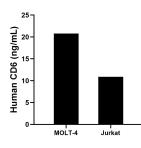
Basic Information	Catalog Number: 84508-1-PBS	GenBank Accession Number: BC033755	Purification Method: Protein A purification
	Size:	GeneID (NCBI):	CloneNo.:
	1 mg/ml	923	241965G6
	Source: Rabbit	UNIPROT ID: P30203	
	lsotype: IgG	Full Name: CD6 molecule	
Applications	Tested Applications: Cytometric bead array, Sandwich ELISA, Indirect ELISA, Sample test		
	Species Specificity: human		
Background Information	CD6 is a type I transmembrane glycoprotein of 105-130 kDa that belongs to the scavenger receptor cysteine-rich superfamily (PMID: 21880988). It is composed of an extracellular region, which consists of three tandem SRCR domains, a transmembrane region, and a cytoplasmic tail devoid of intrinsic catalytic activity but harbouring several phosphorylatable residues suitable for intracellular signal transduction (PMID: 38139340; 23711376). CD6 is expressed by T cells, medullary thymocytes, a subset of B cells and NK cells, and in some cells of the brain (PMID: 1919444; 21178331). CD6 plays a role in lymphocyte activation, proliferation, and survival processes via interaction with its endogenous ligands.		
Storage	Storage: Store at -80°C. The product is shipped with Storage Buffer:	ice packs. Upon receipt, store it immediatel	y at -80°C

For technical support and original validation data for this product please contact:T: 4006900926E: Proteintech-CN@ptglab.comW: ptgcn.com

This product is exclusively available under Proteintech Group brand and is not available to purchase from any other manufacturer.

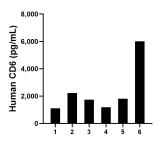
Selected Validation Data



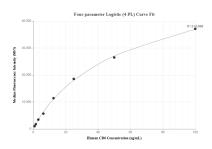


Sandwich ELISA standard curve of MP01358-2, Human CD6 Recombinant Matched Antibody Pair -PBS only. 84508-1-PBS was coated to a plate as the capture antibody and incubated with serial dilutions of standard Eg2079. 84508-2-PBS was HRP conjugated as the detection antibody. Range: 78.1-5000 pg/mL

The mean CD6 concentration was determined to be 20.8 ng/mL in MOLT-4 cell extract based on a 1.2 mg/mL extract load and 10.9 ng/mL in Jurkat cell extract based on a 4.2 mg/mL extract load.



Serum of six individual healthy human donors was measured. The CD6 concentration of detected samples was determined to be 2,345.6 pg/mL with a range of 1,106.3-6,008.2 pg/mL



Cytometric bead array standard curve of MP01358-2, CD6 Recombinant Matched Antibody Pair, PBS Only. Capture antibody: 84508-1-PBS. Detection antibody: 84508-2-PBS. Standard: Eg2079. Range: 0.781-100 ng/mL