## For Research Use Only

## WASP Recombinant antibody

Catalog Number:84714-2-RR



**Basic Information** 

Catalog Number:

GenBank Accession Number: BC012738

**Purification Method:** 

84714-2-RR Size:

GeneID (NCBI):

Protein A purification

1000 ug/ml

7454

CloneNo.: 242074E4

Source:

**UNIPROT ID:** P42768

**Recommended Dilutions:** 

Rabbit

Full Name:

WB 1:5000-1:50000

Isotype: IgG

AG1444

Wiskott-Aldrich syndrome (eczemathrombocytopenia)

Immunogen Catalog Number:

Calculated MW:

53 kDa

Observed MW:

58 kDa

**Applications** 

**Tested Applications:** 

Positive Controls:

WB, ELISA

Species Specificity:

human

WB: Jurkat cells, TF-1 cells, HL-60 cells, Raji cells

## **Background Information**

Wiskott-Aldrich Syndrome protein (WASP) regulates actin cytoskeleton in hematopoietic cells and defects in WASP  $cause\ Wiskott-Aldrich\ Syndrome\ (WAS),\ an\ X-linked\ immunode ficiency\ and\ autoimmunity\ disorder\ of\ childhood.$ 

Storage

Storage:


Store at -20°C. Stable for one year after shipment.

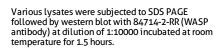
Storage Buffer:

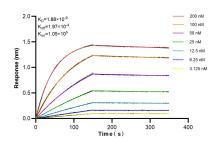
PBS with 0.02% sodium azide and 50% glycerol pH 7.3.

Aliquoting is unnecessary for -20°C storage

## Selected Validation Data







Biolayer interferometry (BLL) kinetic assays of 84714-2-RR against Human WASP were performed. The affinity constant is 1.88 nM.