For Research Use Only

C1R Recombinant antibody, PBS Only (Detector)

Catalog Number:85029-3-PBS



Purification Method:

Protein A purification

CloneNo.:

242596E7

Basic Information

Catalog Number: GenBank Accession Number:

85029-3-PBS BC035220 Size: Genel D (NCBI):

1 mg/ml 715

Source: UNIPROT ID:
Rabbit P00736

Isotype: Full Name:

IgG complement component 1, r

Immunogen Catalog Number:subcomponentAG11390Calculated MW:705 aa, 80 kDa

Applications

Tested Applications:

Cytometric bead array, Sandwich ELISA, Indirect ELISA,

Sample test

Species Specificity:

human

Background Information

Storage


Storage:

Store at -80°C.

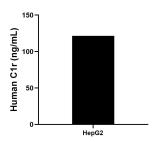
The product is shipped with ice packs. Upon receipt, store it immediately at -80°C

Storage Buffer: PBS Only

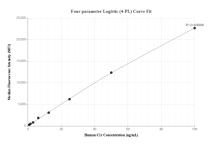
Selected Validation Data



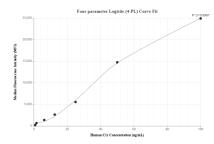
Sandwich ELISA standard curve of MP01761-1, Human C1r Recombinant Matched Antibody Pair -PBS only. 85029-1-PBS was coated to a plate as the capture antibody and incubated with serial dilutions of standard Ag11390. 85029-3-PBS was HRP conjugated as the detection antibody. Range: 0.313-20 ng/mL



The mean C1r concentration was determined to be 121.59 ng/mL in HepG2 cell extract based on a 1.00 mg/mL extract load.



Cytometric bead array standard curve of MP01761-1, C1r Recombinant Matched Antibody Pair, PBS Only. Capture antibody: 85029-1-PBS. Detection antibody: 85029-3-PBS. Standard: Ag11390. Range: 0.781-100 ng/mL



Cytometric bead array standard curve of MP01761-2, C1r Recombinant Matched Antibody Pair, PBS Only. Capture antibody: 85029-2-PBS. Detection antibody: 85029-3-PBS. Standard: Ag11390. Range: 0.781-100 ng/mL