#### For Research Use Only

# DCP1A Recombinant antibody, PBS Only (Capture/Detector)

Catalog Number:85047-1-PBS

#### **Basic Information**

Catalog Number: 85047-1-PBS Size: 1 mg/ml Source: Rabbit Isotype: IgG Immunogen Catalog Number: AG18027 GenBank Accession Number: BC007439 GeneID (NCBI): 55802 UNIPROT ID: Q9NPI6 Full Name: DCP1 decapping enzyme homolog A (S. cerevisiae) Calculated MW: 582 aa, 63 kDa Purification Method: Protein A purification CloneNo.: 242553B12

www.ptglab.com

## **Applications**

Tested Applications: Cytometric bead array, Sandwich ELISA, Indirect ELISA, Sample test Species Specificity: human

#### **Background Information**


Storage

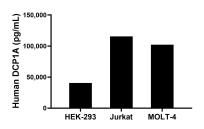
Storage: Store at -80°C. The product is shipped with ice packs. Upon receipt, store it immediately at -80°C Storage Buffer: PBS Only

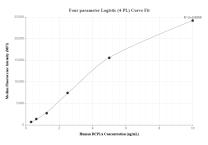
For technical support and original validation data for this product please contact:T: 4006900926E: Proteintech-CN@ptglab.comW: ptgcn.com

This product is exclusively available under Proteintech Group brand and is not available to purchase from any other manufacturer.

## Selected Validation Data







Sandwich ELISA standard curve of MP01815-3, Human DCP1A Recombinant Matched Antibody Pair - PBS only. 85047-2-PBS was coated to a plate as the capture antibody and incubated with serial dilutions of standard Ag18027. 85047-1-PBS was HRP conjugated as the detection antibody. Range: 78.1-5000 pg/mL

The mean DCP1A concentration was determined to be 40,493.9 pg/mL in HEK-293 cell extract based on a 2.7 mg/mL extract load, 115,506.8 pg/mL in Jurkat cell extract based on a 3.1 mg/mL extract load and 102,083.76 pg/mL in MOLT-4 cell extract based on a 3.2 mg/mL extract load.

Cytometric bead array standard curve of MP01815-2, DCP1A Recombinant Matched Antibody Pair, PBS Only. Capture antibody: 85047-1-PBS. Detection antibody: 85047-3-PBS. Standard: Ag18027. Range: 0.313-10 ng/mL