For Research Use Only

Anti-Human CD72 Rabbit Recombinant Antibody, PBS Only

proteintech®

Antibodies | ELISA kits | Proteins

www.ptglab.com

Purification Method:

Protein A purfication

CloneNo.:

241300C1

Catalog Number: 98090-1-PBS

Basic Information

Catalog Number:

98090-1-PBS

Size:

1mg, 2mg/ml

Source: Rabbit Isotype: GenBank Accession Number:

BC030227

GeneID (NCBI):

9/1

UNIPROT ID: P21854 Full Name: CD72 molecule

Calculated MW: 359 aa, 40 kDa

Applications

Tested Applications:

FC

Species Specificity:

human

Background Information

CD72 is a type II transmembrane glycoprotein of 39-45 kDa and is expressed as a disulphide-linked homodimer (PMID: 1711157). CD72 is a pan B-cell marker covering the full range of differentiation from the very early stages of B cells to mature surface | g+ B cells (PMID: 1384316). It is expressed in all stages of B cell development except plasma cells. CD72 is also expressed by dendritic cells, tissue macrophages in the red pulp of the spleen and von Kupffer cells in the liver (PMID: 8561576; 1384316). CD72 is the ligand for CD5 (PMID: 1711157). CD72 is a negative regulator of BCR signaling (PMID: 9590210). Interaction of CD100 with CD72 strictly tunes the strength of BCR signals and is essential for maintaining immunological homeostasis as well as generating a proper immune response (PMID: 16113236).

Storage


Storage:


Store at -80°C.

The product is shipped with ice packs. Upon receipt, store it immediately at -80°C

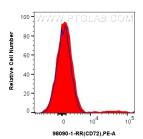
Storage Buffer: PBS Only

Selected Validation Data





1x10^6 human PBMCs were surface stained with 0.25 ug Anti-Human CD72 Rabbit Recombinant Antibody (98090-1-RR, Clone:241300C1), or Isotype Control and PE-Conjugated AffiniPure Goat Anti-Rabbit IgG(H+L). Cells were then stained with Coralite® Plus 647 Anti-Human CD19. Cells were not fixed. This data was developed using the same antibody clone with 98090-1-PBS in a different storage buffer formulation.



1x10^6 human PBMCs were stained with 0.25 ug Anti-Human CD72 Rabbit Recombinant Antibody (98090-1-RR, Clone:241300C1)(red), or Isotype Control(blue) and PE-Conjugated AffiniPure Goat Anti-Rabbit IgG(H+L).Cells were not fixed. This data was developed using the same antibody clone with 98090-1-PBS in a different storage buffer formulation.