For Research Use Only

CoraLite® Plus 488 Anti-Human IL-7Ra/CD127 Rabbit Recombinant Antibody



Catalog Number: CL488-98074

Basic Information

Catalog Number:

CL488-98074

Size:

100tests, 5 ul/test

Source: Rabbit

Isotype:

GenBank Accession Number: AAC83204.1

GeneID (NCBI):

ENSEMBL Gene ID: ENSG00000168685

UNIPROT ID:

P16871-1(I66T, V138I)

Full Name:

interleukin 7 receptor Calculated MW: 52 kDa

Purification Method:

Protein A purification

CloneNo.: 240749H2

Excitation/Emission maxima

wavelengths: 493 nm / 522 nm

Applications

Tested Applications:

Species Specificity:

human

Background Information

CD127, also known as IL-7R subunit alpha (IL-7RA), is a type I membrane glycoprotein expressed on thymocytes, B cell precursors, most T cells, and some lymphoid and myeloid cells. IL-7R is a heterodimer composed of CD127 and the common- γ chain receptor (CD132). IL-7R plays critical roles in lymphocyte development and homeostasis. CD127 can also act as a receptor for thymic stromal lymphopoietin (TSLP).

Storage


Storage:


Store at 2-8°C. Avoid exposure to light. Stable for one year after shipment.

Storage Buffer


PBS with 0.09% sodium azide and 0.5% BSA.

Selected Validation Data





1x10^6 human PBMCs were surface stained with CoraLite® Plus 647 Anti-Human CD3 and 5 ul CoraLite® Plus 488 Anti-Human IL-7Ra/CD127 Rabbit Recombinant Antibody (CL488-98074, Clone: 240749H2) or CoraLite® Plus 488 Rabbit IgG Isotype Control Recombinant Antibody (CL488-98136, Clone: 240953C9). Cells were incubated with FC Receptor Block prior to staining. Cells were not fixed.



1x10^6 human PBMCs were surface stained with 5 ul CoraLite® Plus 488 Anti-Human IL-7Ra/CD127 Rabbit Recombinant Antibody (CL488-98074, Clone: 240749H2) (red) or CoraLite® Plus 488 Rabbit IgG Isotype Control Recombinant Antibody (CL488-98136, Clone: 240953C9) (blue). Cells were incubated with FC Receptor Block prior to staining. Cells were not fixed.