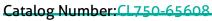
## For Research Use Only

## CoraLite® Plus 750 Anti-Human CD44 (F10-44-2) Mouse IgG2a Recombinant Antibody




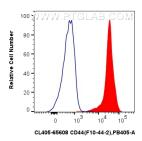
Basic Information	Catalog Number: CL750-65608	GenBank Accession Number: BC004372	Purification Method: Protein A purification
	Size: 100tests, 5 µl/test	GenelD (NCBI): 960	CloneNo.: F10-44-2
	Source: Mouse	Mouse ENSG0000026508 wavelength	Excitation/Emission maxima wavelengths:
	lsotype: IgG2a		755 nm / 780 nm roup)
		Calculated MW: 742 aa, 82 kDa	
Applications	Tested Applications: FC Species Specificity: human		
Background Information	CD44 is a type I transmembrane glycoprotein expressed on embryonic stem cells and in various levels on other cell types including connective tissues and bone marrow. CD44 expression is also upregulated in subpopulations of cancer cells and is recognized as a molecular marker for cancer stem cells (PMID: 29747682). It is a cell-surface receptor that mediates cell-cell and cell-matrix interactions through its affinity for hyaluronic acid (HA) and possibly also through its affinity for other ligands (PMID: 10694938). Adhesion with HA plays an important role in cell migration, tumor growth and progression. CD44 is also involved in lymphocyte activation, recirculation and homing, and in hematopoiesis.		
Storage	Storage: Store at 2-8°C. Avoid exposure Storage Buffer: PBS with 0.09% sodium azide	5	

This product is exclusively available under Proteintech Group brand and is not available to purchase from any other manufacturer.



## Selected Validation Data





1x10^6 human PBMCs were surface stained with CoraLite® Plus 488 Anti-Human CD3 and 5 ul CoraLite® Plus 750 Anti-Human CD44 (F10-44-2) Mouse IgG2a Recombinant Antibody (CL750-65608, Clone: F10-44-2) (right), or CoraLite® Plus 750 Mouse IgG2a Isotype Control (C1.18.4) (CL750-65208, Clone: C1.18.4) (left). Cells were not fixed. Lymphocytes were gated.

1x10<sup>^6</sup> human PBMCs were surface stained with 5 ul Coralite® Plus 750 Anti-Human CD44 (F10-44-2) Mouse IgG2a Recombinant Antibody (CL750-65608, Clone: F10-44-2) (red), or Coralite® Plus 750 Mouse IgG2a Isotype Control (C1.18.4) (CL750-65208, Clone: C1.18.4) (blue). Cells were not fixed. Lymphocytes were gated.