For Research Use Only

SGK1 Recombinant Matched Antibody Pair, PBS Only




Catalog Number: MP00880-1

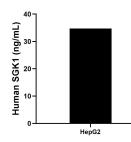
Capture Antibody Information	Catalog Number: 83964-1-PBS	Clone ID: 241027B7	Conjugate: Unconjugated
Information	Host: Rabbit	Reactivity: human	Full name: serum/glucocorticoid regulated kinase 1 Gene ID: 6446
	Isotype: IgG	GenBank: BC001263	
	Purification Method: Protein A purification	Immunogen Catalog Number: Ag29420	
Detection Antibody Information	Catalog Number: 83964-2-PBS	Clone ID: 241027E2	Conjugate: Unconjugated
	Host: Rabbit	Reactivity: human	Full name: serum/glucocorticoid regulated kinase 1 Gene ID: 6446
	lsotype: IgG	GenBank: BC001263	
	Purification Method: Protein A purification	Immunogen Catalog Number: Ag29420	
Applications	Tested Applications: Cytometric bead array, Sandwich ELISA	Range: 0.625-40 ng/mL (Cytometric Bead Array) 0.391-25 ng/mL (Sandwich ELISA)	Recommended Dilutions: It is recommended that this reagent should be titrated in each testing system to obtain optimal results.
Product Information	MP00880-1 targets SGK1 in immunoassays as a matched antibody pair. Validated in Cytometric bead array, Sandwich ELISA.		
	Capture antibody: SGK1 Recombinant antibody, PBS Only (Capture) 83964-1-PBS (241027B7). 100 µg. Concentratio 1 mgl/ml.		
	Detection antibody: SGK1 Recombinant antibody, PBS Only (Detector) 83964-2-PBS (241027E2). 100 μ g. Concentration 1 mgl/ml.		
	Unconjugated rabbit recombinant monoclonal antibody pair in PBS only storage buffer at a concentration of 1 mg/mL, ready for conjugation. Created using Proteintech's proprietary in-house recombinant technology. Recombinant production enables unrivalled batch-to-batch consistency, easy scale-up, and future security of supply		
	Matched antibody pairs are designed for use in a variety of assays and platforms that require matched antibody pairs.		
	Antibody use should be optimized for each application and assay.		
Storage	Storage: Store at -80°C. The product is shipped with ice pack Storage buffer: PBS only	<s. a<="" immediately="" it="" receipt,="" store="" td="" upon=""><td>at -80°C</td></s.>	at -80°C

For technical support and original validation data for this product please contact:T: 4006900926E: Proteintech-CN@ptglab.comW: ptgcn.com

This product is exclusively available under Proteintech Group brand and is not available to purchase from any other manufacturer.

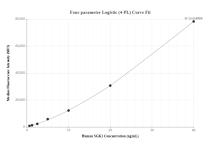
Selected Validation Data





Sandwich ELISA standard curve of MP00880-1, Human SGK1 Recombinant Matched Antibody Pair -PBS only. 83964-1-PBS was coated to a plate as the capture antibody and incubated with serial dilutions of standard Ag29420. 83964-2-PBS was HRP conjugated as the detection antibody. Range: 0.391-25 ng/mL

The mean SGK1 concentration was determined to be 34.70 ng/mL in HepG2 cell extract based on a 2.00 mg/mL extract load.



Cytometric bead array standard curve of MP00880-1, SGK1 Recombinant Matched Antibody Pair, PBS Only. Capture antibody: 83964-1-PBS. Detection antibody: 83964-2-PBS. Standard: Ag29420. Range: 0.625-40 ng/mL