For Research Use Only

ARK5 Recombinant Matched Antibody Pair, PBS Only




Catalog Number: MP01658-1

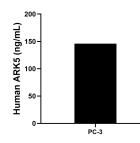
Capture Antibody Information	Catalog Number: 84893-4-PBS	Clone ID: 242411F7	Conjugate: Unconjugated
	Host: Rabbit	Reactivity: human	Full name: NUAK family, SNF1-like kinase, 1
	Isotype: IgG	GenBank: BC152462	Gene ID: 9891
	Purification Method: Protein A purification	Immunogen Catalog Number: Ag18832	
Detection Antibody Information	Catalog Number: 84893-1-PBS	Clone ID: 242411A2	Conjugate: Unconjugated
	Host: Rabbit	Reactivity: human	Full name: NUAK family, SNF 1-like kinase, 1
	lsotype: IgG	GenBank: BC152462	Gene ID: 9891
	Purification Method: Protein A purification	Immunogen Catalog Number: Ag18832	
Applications	Tested Applications: Cytometric bead array, Sandwich ELISA	Range: 0.781-100 ng/mL (Cytometric Bead Array) 0.156-10 ng/mL (Sandwich ELISA)	Recommended Dilutions: It is recommended that this reagent should be titrated in each testing system to obtain optimal results.
Product Information	MP01658-1 targets ARK5 in immunoassays as a matched antibody pair. Validated in Cytometric bead array, Sandwich ELISA.		
	Capture antibody: NUAK1 Recombinant antibody, PBS Only (Capture) 84893-4-PBS (242411F7). 100 μ g. Concentration 1 mgl/ml.		
	Detection antibody: NUAK1 Recombinant antibody, PBS Only (Detector) 84893-1-PBS (242411A2). 100 μ g. Concentration 1 mgl/ml.		
	Unconjugated rabbit recombinant monoclonal antibody pair in PBS only storage buffer at a concentration of 1 mg/mL, ready for conjugation. Created using Proteintech's proprietary in-house recombinant technology. Recombinant production enables unrivalled batch-to-batch consistency, easy scale-up, and future security of supply		
	Matched antibody pairs are designed for use in a variety of assays and platforms that require matched antibody pairs.		
	Antibody use should be optimized for each application and assay.		
Storage	Storage: Store at -80°C. The product is shipped with ice pack Storage buffer: PBS only	ks. Upon receipt, store it immediately a	t -80°C

For technical support and original validation data for this product please contact:T: 4006900926E: Proteintech-CN@ptglab.comW: ptgcn.com

This product is exclusively available under Proteintech Group brand and is not available to purchase from any other manufacturer.


Selected Validation Data





Sandwich ELISA standard curve of MP01658-1, Human ARK5 Recombinant Matched Antibody Pair -PBS only. 84893-4-PBS was coated to a plate as the capture antibody and incubated with serial dilutions of standard Ag18832. 84893-1-PBS was HRP conjugated as the detection antibody. Range: 0.156-10 ng/mL

The mean ARK5 concentration was determined to be 145.81 ng/mL in PC-3 cell extract based on a 1.50 mg/mL extract load.



Cytometric bead array standard curve of MP01658-1, ARK5 Recombinant Matched Antibody Pair, PBS Only. Capture antibody: 84893-4-PBS. Detection antibody: 84893-1-PBS. Standard: Ag18832. Range: 0.781-100 ng/mL