For Research Use Only

PrP Recombinant Matched Antibody Pair, PBS Only



Catalog Number: MP01974-3

Capture Antibody Information

Catalog Number: 85611-1-PBS Host:

Protein A purification

Reactivity: Rabbit human GenBank: Isotype: BC012844 **Purification Method:**

Clone ID:

243104G2

Conjugate: Unconjugated Full name: prion protein Gene ID: 5621

Detection Antibody Information

Catalog Number: Clone ID: 85611-6-PBS 243104D5 Reactivity: Rabbit human Isotype: GenBank: IgG BC012844

Conjugate: Unconjugated Full name: prion protein Gene ID: 5621

Applications

Tested Applications: Sandwich ELISA

Purification Method: Protein A purification

78.1-5000 pg/mL (Sandwich ELISA)

Recommended Dilutions: It is recommended that this reagent

should be titrated in each testing system to obtain optimal results.

Product Information

MPO1974-3 targets PrP in immunoassays as a matched antibody pair. Validated in Sandwich ELISA.

Capture antibody: PRNP Recombinant antibody, PBS Only (Capture) 85611-1-PBS (243104G2). 100 $\,\mu$ g.

Detection antibody: PRNP Recombinant antibody, PBS Only (Detector) 85611-6-PBS (243104D5). 100 $\,\mu$ g. Concentration 1 mg/ml.

Unconjugated rabbit recombinant monoclonal antibody pair in PBS only storage buffer at a concentration of 1 mg/mL, ready for conjugation. Created using Proteintech's proprietary in-house recombinant technology. Recombinant production enables unrivalled batch-to-batch consistency, easy scale-up, and future security of supply.

Matched antibody pairs are designed for use in a variety of assays and platforms that require matched antibody

Antibody use should be optimized for each application and assay.

Storage


Storage:

Store at -80°C.

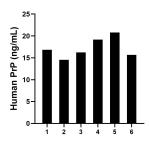
The product is shipped with ice packs. Upon receipt, store it immediately at -80°C

PBS only

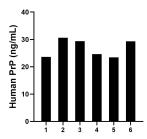
Selected Validation Data



Sandwich ELISA standard curve of MP01974-3, Human PrP Recombinant Matched Antibody Pair -PBS only. 85611-1-PBS was coated to a plate as the capture antibody and incubated with serial dilutions of standard Eg3359. 85611-6-PBS was HRP conjugated as the detection antibody. Range: 78.1-5000 pg/mL



Serum of six individual healthy human donors was measured. The PrP concentration of detected samples was determined to be 17.2 ng/mL with a range of 14.5-20.8 ng/mL



Cerebrospinal fluid of six individual human donors was measured. The PrP concentration of detected samples was determined to be 26.8 ng/mL with a range of 23.4-30.6 ng/mL